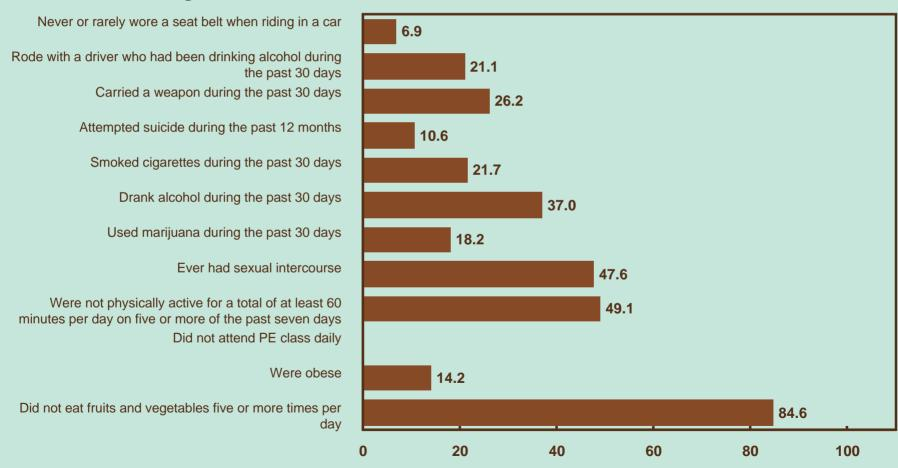
North Carolina (Region 3) High School Survey

Summary Graphs

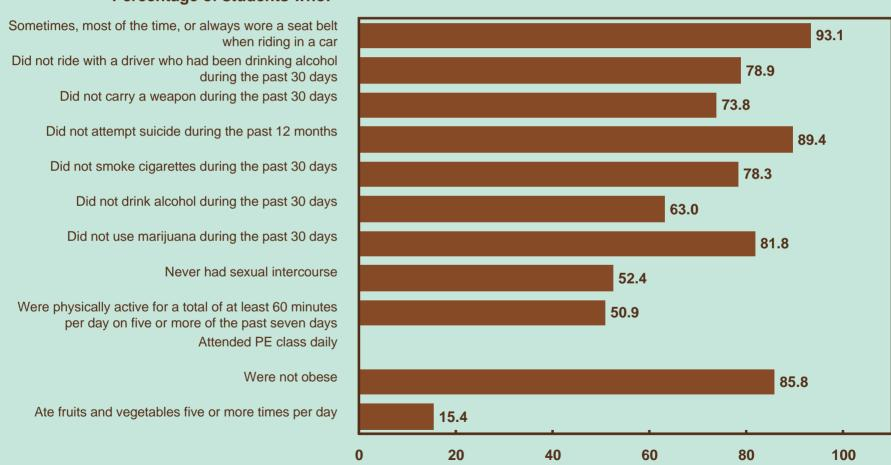
Percentage of students who:



North Carolina (Region 3) High School Survey

Summary Graphs

Percentage of students who:



North Carolina (Region 3) High School Survey

Summary Graphs

Number of students in a class of 30 who:

Never or rarely wore a seat belt when riding in a car

Rode with a driver who had been drinking alcohol during the past 30 days

Carried a weapon during the past 30 days

Attempted suicide during the past 12 months

Smoked cigarettes during the past 30 days

Drank alcohol during the past 30 days

Used marijuana during the past 30 days

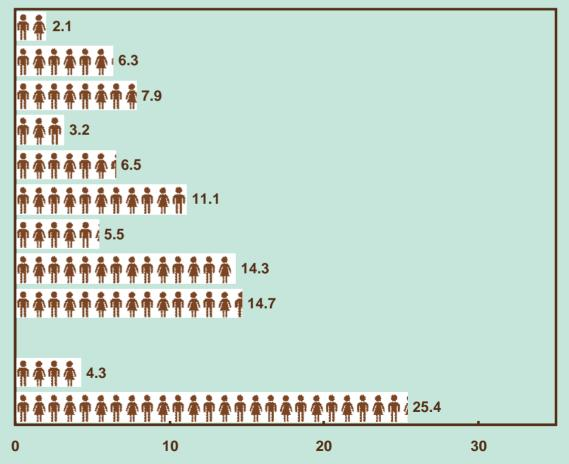
Ever had sexual intercourse

Were not physically active for a total of at least 60 minutes per day on five or more of the past seven days

Did not attend PE class daily

Were obese

Did not eat fruits and vegetables five or more times per



North Carolina (Region 3) High School Survey

Summary Graphs

Number of students in a class of 30 who:

Sometimes, most of the time, or always wore a seat belt when riding in a car

Did not ride with a driver who had been drinking alcohol during the past 30 days

Did not carry a weapon during the past 30 days

Did not attempt suicide during the past 12 months

Did not smoke cigarettes during the past 30 days

Did not drink alcohol during the past 30 days

Did not use marijuana during the past 30 days

Never had sexual intercourse

Were physically active for a total of at least 60 minutes per day on five or more of the past seven days

Attended PE class daily

Were not obese

Ate fruits and vegetables five or more times per day

