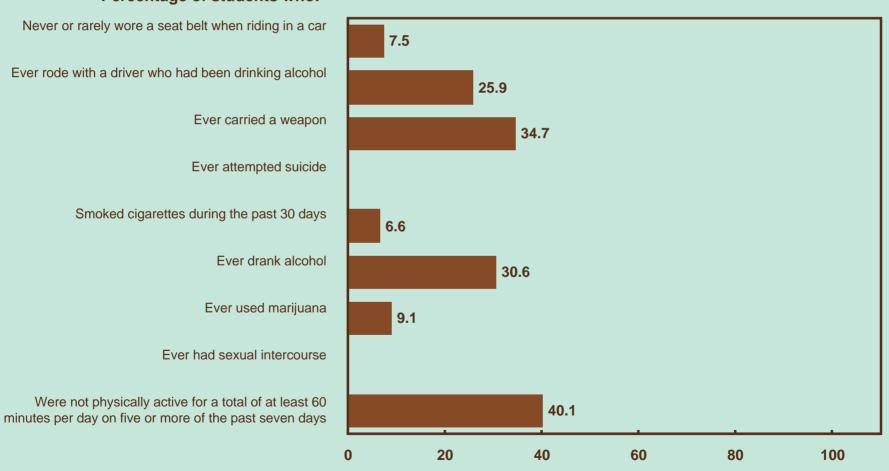
North Carolina (Region 1) Middle School Survey

Summary Graphs

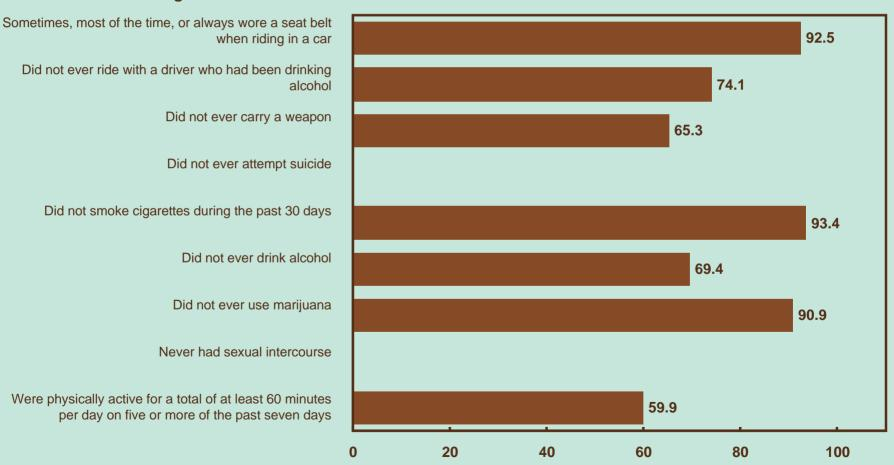
Percentage of students who:



North Carolina (Region 1) Middle School Survey

Summary Graphs

Percentage of students who:



North Carolina (Region 1) Middle School Survey

Summary Graphs

Number of students in a class of 30 who:

Never or rarely wore a seat belt when riding in a car

Ever rode with a driver who had been drinking alcohol

Ever carried a weapon

Ever attempted suicide

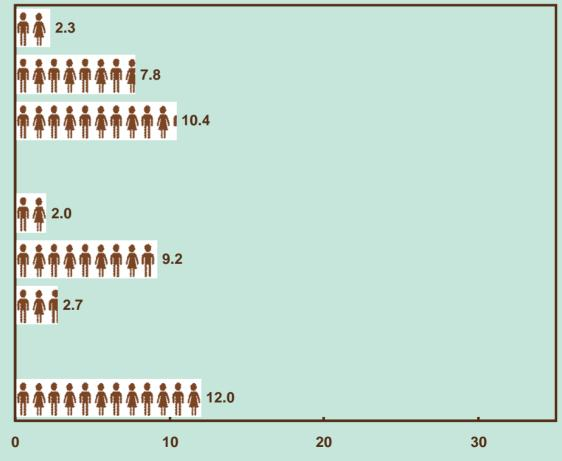
Smoked cigarettes during the past 30 days

Ever drank alcohol

Ever used marijuana

Ever had sexual intercourse

Were not physically active for a total of at least 60 minutes per day on five or more of the past seven days



North Carolina (Region 1) Middle School Survey

Summary Graphs

Number of students in a class of 30 who:

Sometimes, most of the time, or always wore a seat belt when riding in a car

Did not ever ride with a driver who had been drinking alcohol

Did not ever carry a weapon

Did not ever attempt suicide

Did not smoke cigarettes during the past 30 days

Did not ever drink alcohol

Did not ever use marijuana

Never had sexual intercourse

Were physically active for a total of at least 60 minutes per day on five or more of the past seven days

